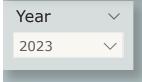
Please evaluate the student on each statement by selecting the level of expected performance using the scale, and scale definitions provided.

- **Exceeds** = Performance consistently exceeds in all essential areas of responsibility, and quality of work overall was excellent.
- Meets = Performance consistently met expectations in all essential areas of responsibility, at times possibly exceeding expectations, and the quality of work overall was very good.
- **Below** = Performance did not consistently meet expectations performance failed to meet expectations in one or more essential areas of responsibility.
- Not Performed/Not Applicable = Student did not perform this task.

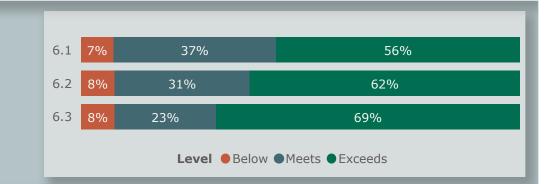
Responses from questions 6 through 14 are reported in tables and charts below as percentages and means. All "Not performed/not applicable" and skipped responses were dropped. These statistics were generated using the following response categories for expected performance:

- 3 = Exceeds level
- 2 = Meets level
- 1 = Below level



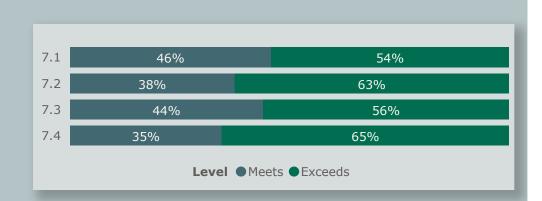
6. Demonstrates the skills necessary to provide a safe work environment for patients and staff, including knowledge of OSHA requirements and in-depth knowledge of infection control.

| Question | Mean |
|---|------|
| 6.1 The student follows universal precautions and MIOSHA standards. | 2.48 |
| 6.2 The student demonstrates ways to protect self and patients from occupational exposure (i.e. radiation, mercury, nitrous oxide, etc.). | 2.54 |
| 6.3 The student follows and understands infection control guidelines. | 2.62 |
| | |



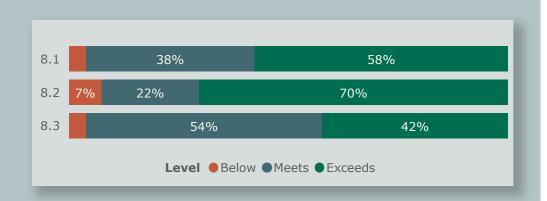
7. Demonstrates knowledge of radiation safety and proficiency in clinical radiographic skills.

| Question | Mean |
|--|------|
| 7.1 The student exposes dental images of diagnostic quality. | 2.54 |
| 7.2 The student is proficient with mounting images. | 2.63 |
| 7.3 The student is knowledgeable with using dental chairside software. | 2.56 |
| 7.4 The student is able to use digital radiography. | 2.65 |
| | |



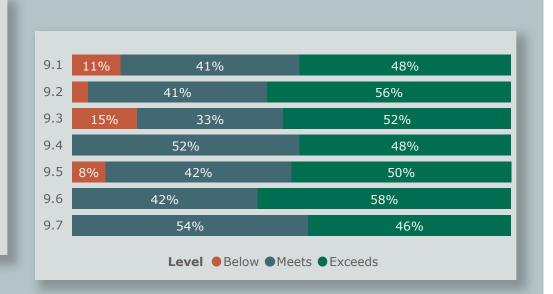
8. Demonstrate mastery of basic dental theory including concepts of dental anatomy, dental disease, and restorative dentistry.

| Mean |
|------|
| 2.54 |
| 2.63 |
| 2.38 |
| |



9. Performs chairside duties completely and proficiently, including working knowledge of dental materials.

| Mean |
|------|
| 2.37 |
| 2.52 |
| 2.37 |
| 2.48 |
| 2.42 |
| 2.58 |
| 2.46 |
| |

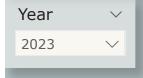


Please evaluate the student on each statement by selecting the level of expected performance using the scale, and scale definitions provided.

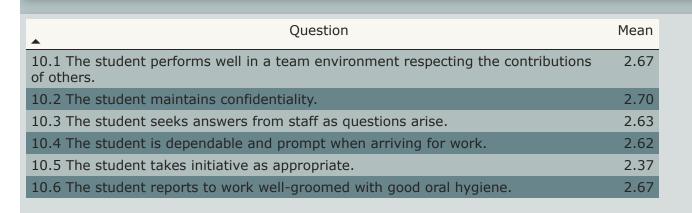
- **Exceeds** = Performance consistently exceeds in all essential areas of responsibility, and quality of work overall was excellent.
- Meets = Performance consistently met expectations in all essential areas of responsibility, at times possibly exceeding expectations, and the quality of work overall was very good.
- Below = Performance did not consistently meet expectations performance failed to meet expectations in one or more essential areas of responsibility.
- **Not Performed/Not Applicable** = Student did not perform this task.

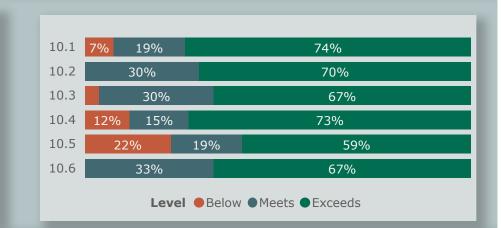
Responses from questions 6 through 14 are reported in tables and charts below as percentages and means. All "Not performed/not applicable" and skipped responses were dropped. These statistics were generated using the following response categories for expected performance:

- 3 = Exceeds level
- 2 = Meets level
- 1 = Below level

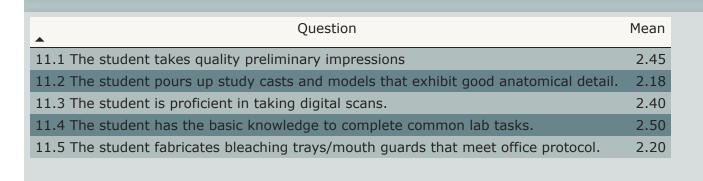


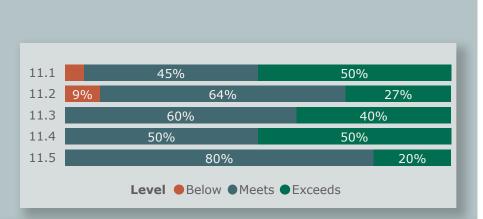
10. Possess a professional and collaborative work ethic that recognizes the legal and ethical responsibility of those employed in the dental field including HIPAA and patient privacy knowledge.





11. Demonstrates the ability to perform dental laboratory duties.





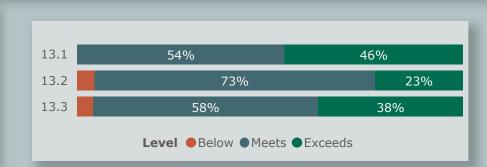
12. Processes the knowledge and skills needed to promote preventive dentistry dental care and to provide patient education regarding dental care.

| Question | Mean |
|--|------|
| 12.1 The student provides preventive home care instructions to patients. | 2.39 |
| 12.2 The student gives fluoride treatments following office protocol. | 2.40 |
| 12.3 The student places sealants. | 2.17 |
| 12.4 The student provides post-operative instructions following office protocol. | 2.39 |
| | |



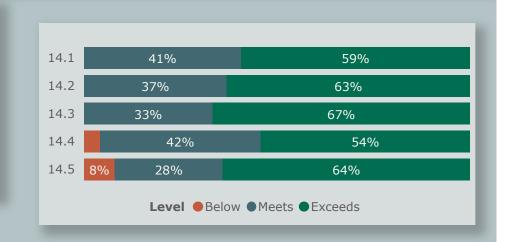
13. Demonstrates basic office skills that are applicable to the business side of dentistry including computer hardware and software skills.

| Question | Mean |
|--|------|
| 13.1 The student communicates effectively on the telephone and answers frequently asked questions. | 2.46 |
| 13.2 The student demonstrates basic business office computer skills. | 2.18 |
| 13.3 The student maintains patient records. | 2.33 |
| | |



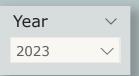
14. Demonstrates effective communication skills, both written and oral, when dealing with dental patients and the dental healthcare team.

| Question | Mean |
|---|------|
| 14.1 The student communicates with tact and courtesy when dealing with patients. | 2.59 |
| 14.2 The student communicates with tact and courtesy when dealing with office staff. | 2.63 |
| 14.3 The student uses acceptable grammar and speech. | 2.67 |
| 14.4 The student recognizes and attends to patients' special needs. | 2.50 |
| 14.5 The student documents patient records accurately and legibly, following office protocol. | 2.56 |
| | |



Dental Assistant Internship Outcomes Evaluation Results

Data Refresh 8/7/2023 12:20:26 PM



Using a typical 4.0 grading scale with 4.0 being "Outstanding" to 0.0 being "Failed", how would you rate the student's <u>overall performance</u>.

| Grade | Frequency | Percent |
|-------|-----------|---------|
| 2.00 | 2 | 6.9% |
| 2.50 | 2 | 6.9% |
| 3.00 | 3 | 10.3% |
| 3.50 | 8 | 27.6% |
| 4.00 | 14 | 48.3% |
| Total | 29 | 100.0% |

| | Average Grade | | |
|---|------------------|------|--|
| | | 3.52 | |
| L | | | |
| | | | |

| Would you recommend this student for a position? ▼ | Frequency | Percent |
|--|-----------|---------|
| Yes | 22 | 75.9% |
| No | 3 | 10.3% |
| Skipped | 4 | 13.8% |
| Total | 29 | 100.0% |
| | | |

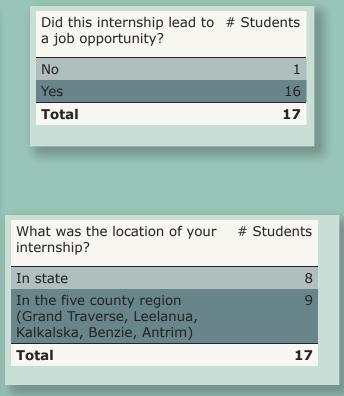
| • | , | Percent |
|---------|---|---------|
| Yes | 8 | 27.6% |
| No | 17 | 58.6% |
| Skipped | 4 | 13.8% |
| Total | 29 | 100.0% |

Survey Instrument: <u>Dental Assistant Internship Outcomes Evaluation</u>

Dental Assistant Internship Exit Survey Results

Data Refresh 8/7/2023 12:20:26 PM





| If the internship did lead to a job opportunity, what company or organization offered you the job? |
|--|
| Cherry bay dental, where I did my internship |
| Dental Clinics North |
| Dental Clinics North TC |
| Dental health professionals |
| Elk Rapids and Bellaire Family Dentistry |
| Grand traverse endodontics |
| Grand Traverse Oral Surgery |
| Lakeview Dentistry of Charlevoix |
| Lisa Siddall DDS |
| MCDC |
| Northwest Michigan Health Services |
| Northwest Michigan Health Services Inc. |
| Otsego Endo |
| Shoreline |
| Up North Orthodontics |
| |

Was your internship paid? # Students

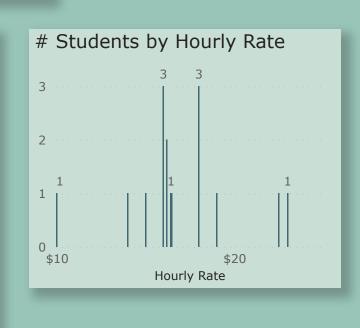
No 1

Yes 16

Total 17

If your internship was paid, what was the pay rate?

| Hourly Rate | # Students |
|-------------|------------|
| \$10.00 | 1 |
| \$14.00 | 1 |
| \$15.00 | 1 |
| \$16.00 | 3 |
| \$16.18 | 2 |
| \$16.43 | 1 |
| \$16.47 | 1 |
| \$18.00 | 3 |
| \$19.00 | 1 |
| \$22.50 | 1 |
| \$23.00 | 1 |
| Total | 16 |
| | |



Would you # Students recommend this internship site?

1 7
2 5
3 2
4 3

Total 17

Very likely
1
2
3
4
Very unlikely

Average

Pay Rate

\$16.92

| Were you satisfied with your overall experience during the intership? | # Students |
|---|------------|
| 1 | 5 |
| 2 | 8 |
| 3 | 3 |
| 4 | 1 |
| Total | 17 |
| | |

Very satisfied
1
2
3
4
Very unsatisfied